

## **Dollars and Sense:**

**How The City Of Hartford Spends Your Money** 

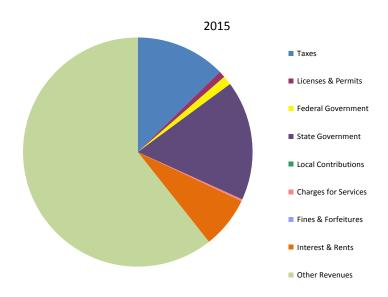
Presented by Linda Gray

Hartford City Treasurer

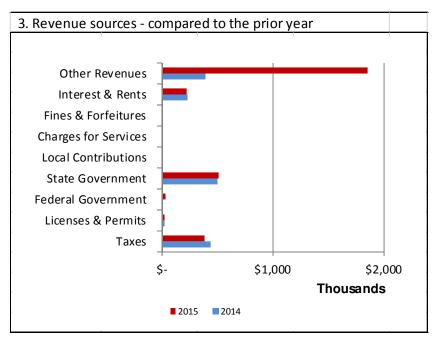
Nov. 10, 2015

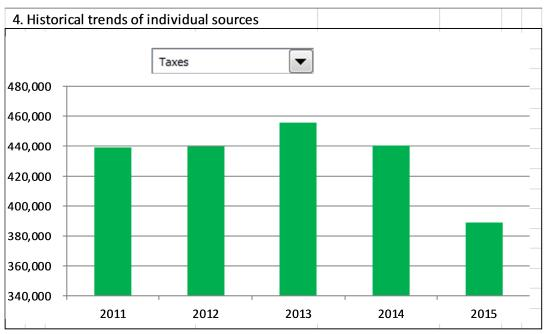
## **REVENUE**

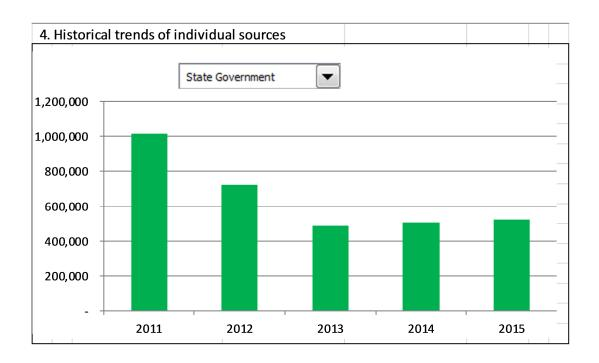
1. Where our money comes from (all governmental funds)

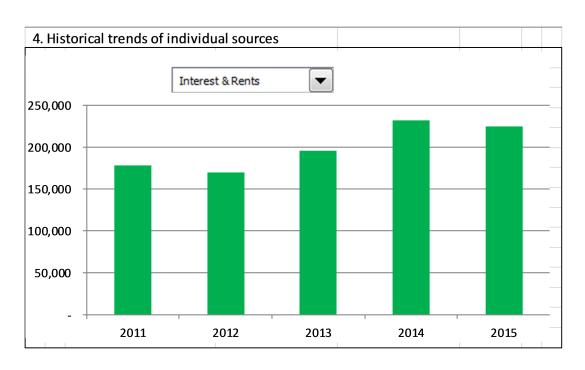


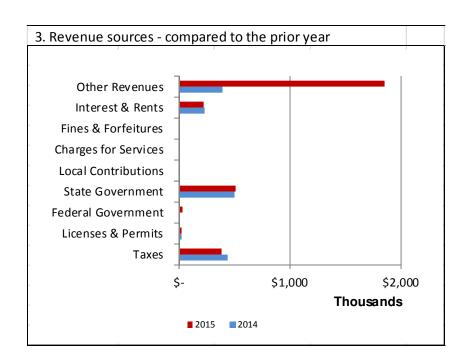
Со	mpared to the prior year			
		2014	2015	Change
	Taxes	\$ 439,835	\$ 388,465	-11.68%
	Licenses & Permits	\$ 28,959	\$ 28,077	-3.05%
	Federal Government	\$ 10,500	\$ 40,000	280.95%
	State Government	\$ 502,511	\$ 517,487	2.98%
	Local Contributions	\$ 9,649	\$ -	-100.00%
	Charges for Services	\$ 9,053	\$ 7,453	-17.67%
	Fines & Forfeitures	\$ 494	\$ 1,256	154.25%
	Interest & Rents	\$ 230,769	\$ 223,582	-3.11%
	Other Revenues	\$ 398,240	\$ 1,859,096	366.83%
	Total Revenues	\$ 1,630,010	\$ 3,065,416	88.06%



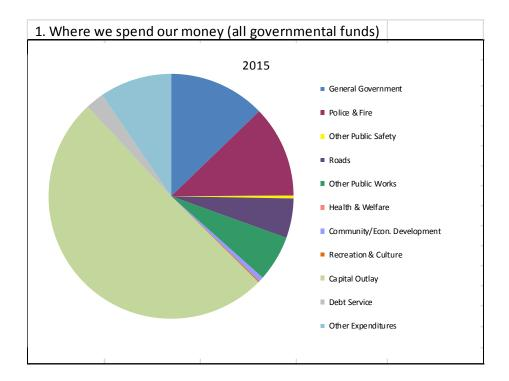




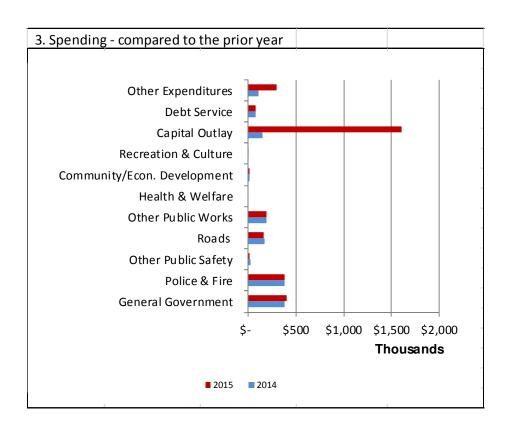


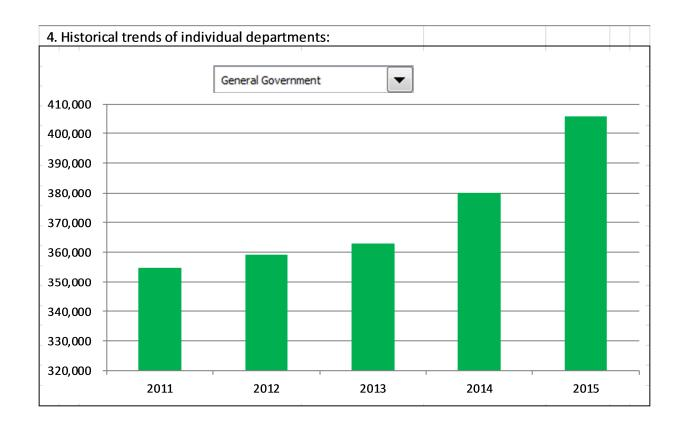


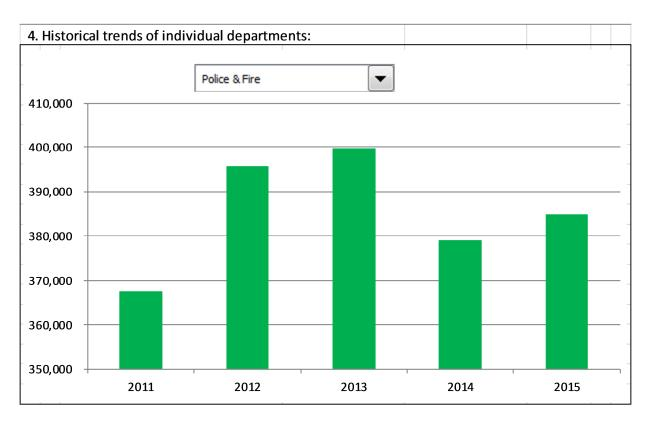
## **EXPENDITURES**

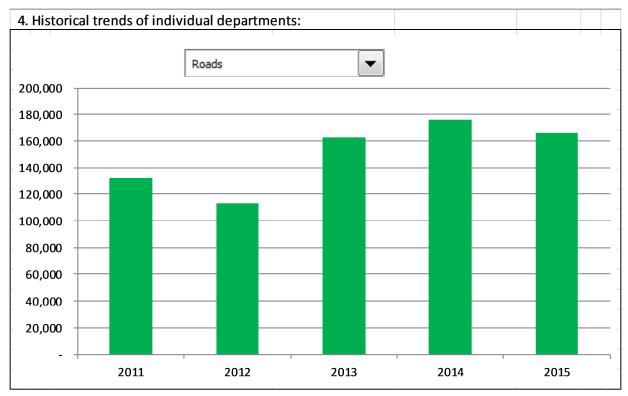


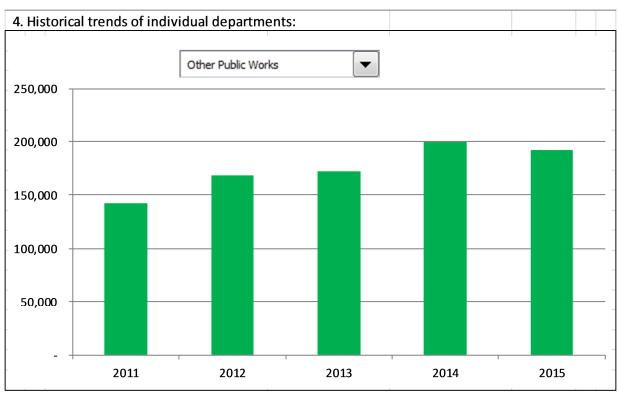
2. Co	mpared to the prior year			
		2014	2015	Change
	General Government	\$ 379,893	\$ 405,664	6.78%
	Police & Fire	\$ 378,884	\$ 384,887	1.58%
	Other Public Safety	\$ 25,709	\$ 12,015	-53.27%
	Roads	\$ 176,161	\$ 166,097	-5.71%
	Other Public Works	\$ 199,710	\$ 192,100	-3.81%
	Health & Welfare	\$ -	\$ -	N/A
	Community/Econ. Development	\$ 16,300	\$ 20,599	26.37%
	Recreation & Culture	\$ 6,794	\$ 4,403	-35.19%
	Capital Outlay	\$ 154,145	\$ 1,609,990	944.46%
	Debt Service	\$ 83,036	\$ 77,270	-6.94%
	Other Expenditures	\$ 111,105	\$ 301,302	171.19%
	Total Expenditures	\$ 1,531,737	\$ 3,174,327	107.24%

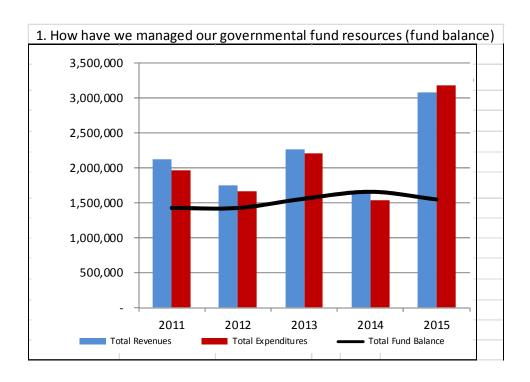




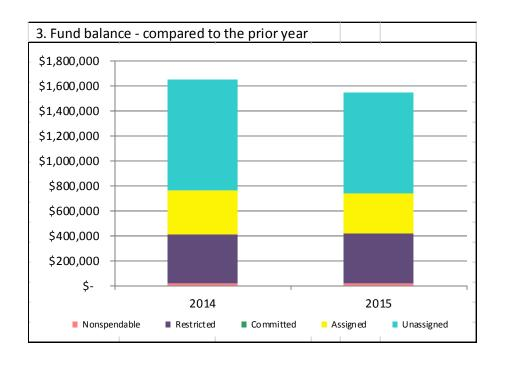


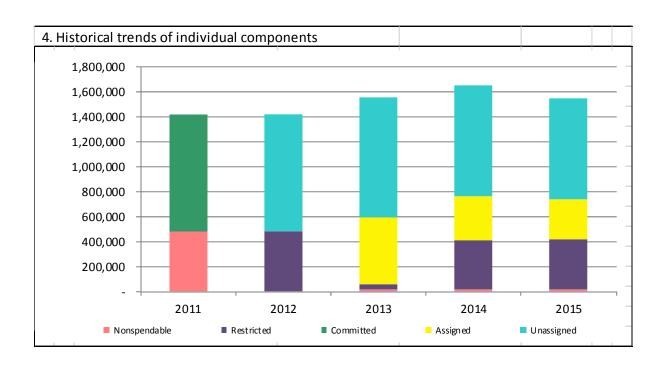


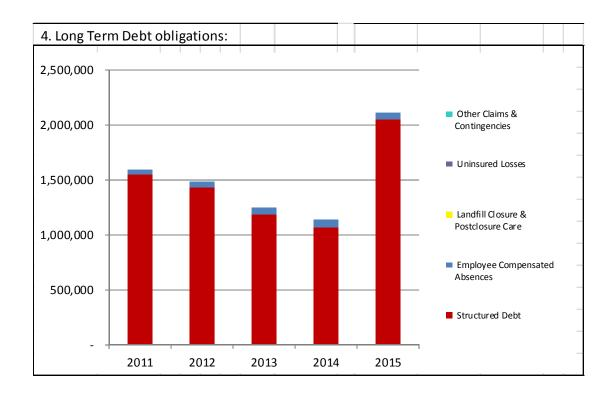


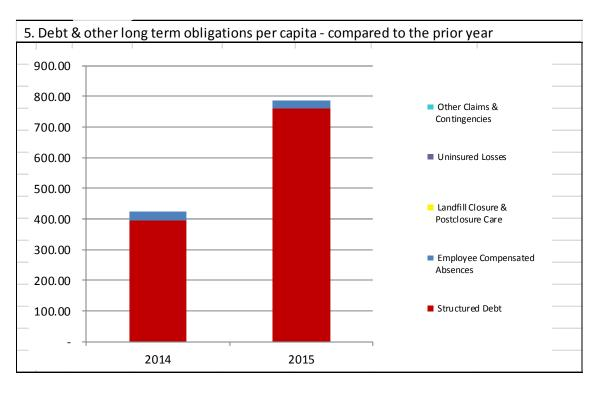


2. Co	mpared to the prior year				
			2014	2015	Change
	Revenues	\$	1,630,010	\$ 3,065,416	88.06%
	Expenditures	\$	1,531,737	\$ 3,174,327	107.24%
	Surplus (Shortfall)	\$	98,273	\$ (108,911)	-210.82%
	Fund balance, by component:		2014	2015	Change
	Fund balance, by component: Nonspendable	\$	<b>2014</b> 17,013	\$ <b>2015</b> 17,013	Change 0.00%
	•	\$		\$	
	Nonspendable	_	17,013	 17,013	0.00%
	Nonspendable Restricted	\$	17,013	\$ 17,013	0.00% 2.41%
	Nonspendable Restricted Committed	\$ \$	17,013 392,509	\$ 17,013 401,982 -	0.00% 2.41% N/A









FOR MORE INFORMATION ABOUT THE CITY'S FINANCES, PLEASE CALL CITY HALL AT 269-621-2477